

Composition: 4050 87 / 30 Cover: 31 Longlife eisen

with metal skids optionally in stainless steel look brushed or anthracite (powder-coated)

CUMULY comfort.

- with Cumuly function = 4050

- with Wallfree function= 4051

4050 / 4051



Model 4051 - Variant 82 with Wallfree function in each seat



Model 4050 - Variant 42 with Cumuly function Intermediate table in wild oak



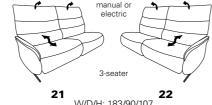
Model 7050 - Variant 56V 2-motor, with star base anthracite powder coated

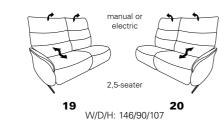
Model plan 4050 / 4051





W/D/H: 183/90/107





4050



manual or

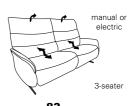
W/D/H: 160/90/107



4050 / 4051

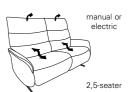
with Cumuly comfort function





with Wallfree function

4051



W/D/H: 160/90/107

manual or

2-seater

W/D/H: 197/90/107

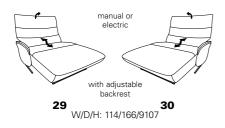


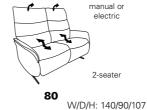
4050

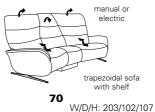
W/D/H: 183/90/107

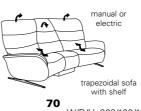
W/D/H: 146/90/107 **86**

recamiere with function











Additional equipment for all electrical variants of the model 4050:

- el. headrest adjustment

Additional equipment for all electrical variants of the model 4051:

- el. headrest adjustment
- el. seat tilt adjustment







W/D/H: 140/90/107

Backrest

Seat optionally in

med

Back shell cover "real"



High back

visible wooden elements in:

> 43 beech (colour as per the stain colour chart) 58 wild oak (stain 017, 617, 681)

all electrical elements can be operated with rechargeable batteries!







